Your success counts



Loop Powered, **Multi-Purpose Indicator**

for universal applications




























The D-Series is a front panel mount indicator, controller and monitoring system for measurement applications in industrial environments. It is the robust alternative for your existing, not waterproof, panel meters.

Advantages

- Unique, robust IP66, IP67 (NEMA Type4X) panel mount front enclosure made of die cast aluminum, allowing even big jets of water and total immersion.
- Intuitive "Know one, know them all!" configuration menu, saving time, cost and aggravation.
- Resistant to harsh weather conditions: rain, snow, salty
- Only a few inches depth clearance for smaller, low cost panels and panel doors.

Features

- Universal loop powered indicator.
- Input signal: 4 20mA with ultra low voltage drop <1V DC.
- Displays the actual value, measuring unit and loop current.
- Very large 26mm (1") high digits.
- Piegraph indication: ten segments.
- LED backlight circuit, separated from the input circuit.
- Selectable engineering units for many different applications: USGAL - IGAL - Ib - bbL- cf - CUFt - scf - p - rev - °C - °F - °K - % - M - mm - CM - mtr - inch - Ft - SQFt - Yd - PSI - psig mbar - MbARG - bar - barg - bara - PA - PAG - KPA - KPAG - MPA - INHG - mmHg - mmH₂O - MH₂O - INH₂O- Ph - mV mA - A - uS - PPM - RPM or no unit. (others on request).
- Auto backup of settings.
- Ambient temperature -30°C up to +70°C (-22°F up to 158°F).



Introduction

The D490 is a Multi-Purpose, panel mount indicator to display the actual process value, range and loop current. The measuring unit to be displayed is simply selected through an alfa-numerical configuration menu. No adhesive labels have to be put on the outside of the enclosure: a weather proof and user friendly solution! The configuration of Span, offset and number of decimals is done through software functions, without any sensitive dip-switches or trimmers.

Hazardous areas

For hazardous area applications, this model is ATEX, IECEx and CSA certified as Intrinsically Safe for gas and dust applications, with an ambient temperature range of -30°C to +70°C $(-22^{\circ}F \text{ to } +158^{\circ}F).$

Configuration

All configuration settings are accessed via a simple operator menu which can be password protected. Each setting is clearly indicated with an alphanumerical description, which avoids confusing abbreviations and baffling codes. Once familiar with one D-series product, you will be able to program all models in all series without a manual. All settings are safely stored in EEPROM memory in the event of sudden power failure.

Backlight

For those applications where readabillity during day and night is an issue, a white backlight is available with separated circuit from the input circuit. The intensity can be adjusted in the configuration menu.



Same configuration menu and rugged buttons as the F-Series, in other words: "Know one, know them all!"

Robust aluminum IP66/67 (Type4X) front panel enclosure withstands even powerful water jets!

D-Series needs only a few inches depth clearance

Clear 8mm (0.31") alphanumeric digits

Display

The display has $5^{1}/_{2}$ large 26mm (1") digits to show the main process information. At the bottom line, smaller 8mm (0.31") alfanumerical digits are available to display the measuring unit and additional messages in case of an alarm; range error e.g. With the piegraph, an actual range indication is offered in a single glance. If desired, additional information can be presented after pressing the select key, like the actual loop current and the 0% and 100% process value. The display is a transflective type, which means that a high contrast reading is guaranteed, even in full sunlight. The D490 has a smart display update function incorporated. Related to the lower temperatures, the update frequency of the LCD is tuned automatically to achieve a readable display even at -30°C / -22°F.



All info at a glance



Easy to install



Easy to program



Know one know them all!



Reliable



User-friendly



Overview application D490

The D-Series is a DIN-sized display and the better alternative for your existing, not waterproof, front panel mount indicators in extreme weather outdoor applications or e.g. in food industries where working environments are often cleaned with powerful water jets. The D490 takes operating energy from an input current (2-wire 4 - 20mA) and reduces installation cost. It accepts a wide range of process instruments, including flow (linear or square root), level, pressure and temperature transmitters. All these process parameters can be displayed in their own engineering units. Alternative field mounted model: D490.



Signal input

The D490 does accept 4 - 20mA input signals only. The input circuit is separated from the backlight circuit. The input signal type can be tuned and set by the user in the configuration menu without having to adjust any sensitive mechanical dip-switches, jumpers or trimmers.

Power requirements

The D490 is designed to be a loop powered indicator, which means it takes its operating energy from an input current (2-wire 4 - 20mA).



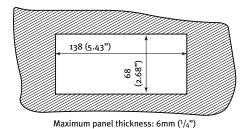




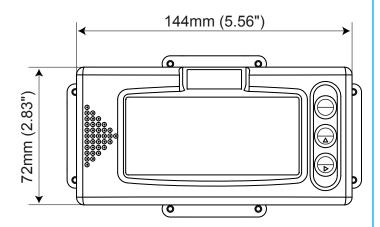
Enclosures

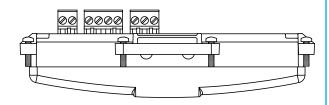
The D490 is supplied in a unique, robust IP66, IP67 (NEMA Type4X) class panel mount front enclosure made of die cast aluminum, based on a popular DIN sized enclosure of 144×72 mm. The front enclosure withstands powerful water jets and even total immersion. The maximum thickness of the panel is 6mm (1/4"). The D-Series is the better alternative for your existing, not waterproof, front panel mounted indicators.

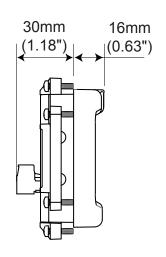
Panel cut out



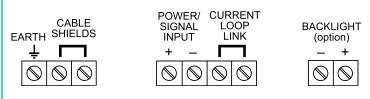
Dimensions enclosure



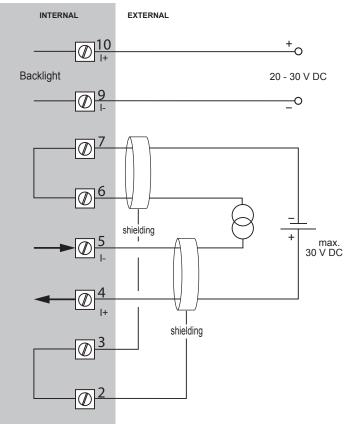




Terminal connections D490



Configuration example D490-A-PL-XX-ZB



Display example - 90 x 40mm (3.5" x 1.6")





Hazardous area applications

The D490-XI has been certified according to ATEX and IECEx by KEMA and according CSA c-us for use in Intrinsically Safe applications with an ambient temperature of -30°C to +70°C (-22°F to +158°F).

• The ATEX markings for gas and dust applications are:

Gas: II 1 G Ex ia IIC T4 Ga.

Dust: II 1 D Ex ia IIIC T100 °C Da.

• The IECEx markings for gas and dust applications are:

Gas: Ex ia IIC T4 Ga

Dust: Ex ia IIIC T100 °C Da.

• The CSA c-us markings are:

IS Class I/II/III, Division 1, Groups A to G. Ex ia IIC / Class 1 Zone 0 AEx ia IIC T4.

It is allowed to connect up to two I.S. power supplies to power the unit and backlight. Consult the certificate for the maximum input and output values of the circuits.

Electrical safety

The input circuit of the indicator is designed such that it does not influence the intrinsically safe circuit to which it is connected. (In the USA the application is covered by the entity concept.) Input circuit (terminals 4 & 5) in type of explosion protection intrinsically safe Ex ia IIC, with the following parameters: U_i =30V, I_i =200mA, P_i =1.2W, C_i =0nF, L_i =0mH only for connection to a certified intrinsically safe circuit not exceeding these values.

Certificate of conformity KEMA 03ATEX1075 X issue 6

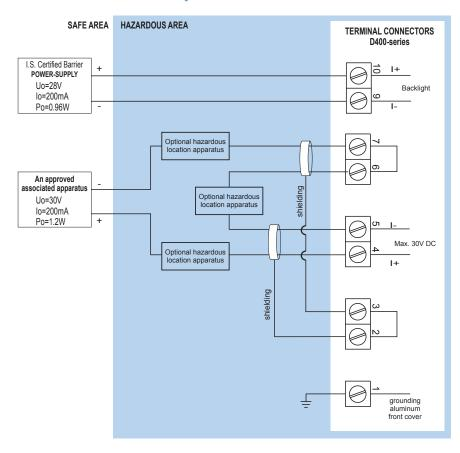
• IECEx KEM 08.0007X issue 2 • CSA.14.70002331







Intrinsically Safe terminal connections





Display

Туре	High intensity reflective numeric and
	alphanumeric LCD, UV-resistant.
Dimensions	90 x 40mm (3.5" x 1.6").
Digits	$5^{1}/_{2}$ very large 26mm (1") and eleven 8mm (0.31")
	digits. Various symbols and measuring units.
Piegraph	10 segment range indication in relation to its
	measuring range 0 - 100%
Option ZB	Transflective LCD with white LED-backlight.
	Intensitiy can be adjusted in the configuration
	menu. Good readings in full sunlight and
	darkness.

Ambient temperature

Safe areas	-30°C to +70°C (-22°F to +158°F).
Intrinsically Safe	-30°C to +70°C (-22°F to +158°F).

Directives & Standards

IP & NEMA	EN 60529 & NEMA 250.
CSA	CSA 22.2 No. 157-92.
	IEC 60079-11. IP & NEMA EN 60529 & NEMA 250
ATEX / IECEx	Directive 2014/34/EU, IEC 600079-0,
RoHS	Directive 2011/65/EU
Low voltage	Directive 2014/35/EU
EMC	Directive 2014/30/EU, FCC 47 CFR part 15.

Data protection

Туре	EEPROM backup of all settings. Backup of
	running totals every minute. Data retention at
	least 10 years.
Password	Configuration settings can be password protected.

Terminal connections

Type	Removable plug-in terminal strip.
	Wire max. 1.5mm² and 2.5mm²

Enclosure

Window	Polycarbonate window.
Sealing	Silicone.
Control keys	Three industrial micro-switch keys. UV-resistant
	silicone keypad.

Panel mount enclosure

- and mount	Chelesare
Dimensions	144 x 72 x 71.4mm (5.67" x 2.83" x 2.81") - W x H x D
	according DIN 43700 / IEC 61554.
Panel cut-out	138 x 68mm (5.43" x 2.68") L x H.
Material	Die-cast aluminum front panel + GRP back
	enclosure.
Protection	IP66, IP67 (NEMA Type4X) at the front-side.
Weight	325 gr.
Panel thickness	Max. 6mm $(\frac{1}{4})$.

Intrinsically Safe (Type XI)

ATEX	Gas: II 1 G Ex ia IIC T4 Ga.
	Dust: II 1 D Ex ia IIIC T100 °C Da.
IECEx	Gas: Ex ia IIC T4 Ga.
	Dust: Ex ia IIIC T100 °C Da.
CSA c-us	IS Class I/II/III, Division 1, Groups A to G.
	Ex ia IIC / Class 1 Zone O AEx ia IIC T4.
Ambient Ta	-30°C to +70°C (-22°F to +158°F).

Power requirements

Type PL	Input loop powered from sensor signal 4 - 20mA
Type ZB	For backlight 20 - 30V DC. Power from IS source
	$(U_{\circ} = 28V, I_{\circ} = 200mA, P_{\circ} = 0.96W max.).$
Note XI	For Intrinsically Safe applications, consult the
	safety values in the certificate.

Signal inputs - Sensor

Signal Input	3 - 3611301
Type A	4 - 20mA. Analog input signal can be scaled to
	any desired range within 4 - 20mA.
Accuracy	Resolution: 16 bit. Error < 0.01 mA $/ \pm 0.05\%$ FS.
	Low level cut-off programmable.
Span	0.00001 - 199,999 with variable decimal position.
Offset	-99,999 / +199,999 units.
Update time	Four times per second.
Voltage drop	< 1V DC @ 20mA.
Relationship	Linear and square root calculation.

Operator functions

isplayed info	· Top line: main display value.
	Bottom line: measuring unit and messages.
	Piegraph: 10 segments related to input signal.
	· Actual sensor input value in mA.
	Displayed value at 0%/100% of the input signal.
	• Actual sensor input value in mA.

Displayed information

Digits	$5^{1}/_{2}$ digits. (height 26mm / 1").
Units	L - NL - mL - M³ - AM³ - NM³ - mg - g - Kg -
	TON - OZ - GAL - USGAL - IGAL - Ib - bbL- cf
	- CUFt - scf - p - rev - °C - °F - K - % - M - mm
	- CM - mtr - inch - Ft - SQFt - Yd - PSI - psig -
	mbar - MbARG - bar - barg - bara - PA - PAG -
	KPA - KPAG - MPA - INHG - mmHg - mmH_2O -
	$MH_2O - INH_2O - Ph - mA - A - uS - PPM - RPM$
	- no unit.
Time units	/SEC - /S - /MIN - /M - /HR - /H - /DAY - /D
Note	Selecting "/" disables the time unit.
Decimals	0 - 1 - 2 - 3 - 4 or 5.



		Description
Model	D490	Loop Powered, Multi-Purpose Indicator.
Input	Α	4 - 20mA input.
Enclosure	НВ	Aluminum panel mount front enclosure.
Power	PL	Input loop powered from sensor signal 4 - 20mA - requires type A.
Hazardous	ΧI	Intrinsically safe, according ATEX, IECEx and CSA c-us.
	XX	Safe area only, according CE and UKCA.
Options	ZB	Backlight.
	ZX	No options.

The **bold** marked text contains the standard configuration: D490-A-HB-PL-XX-ZX.